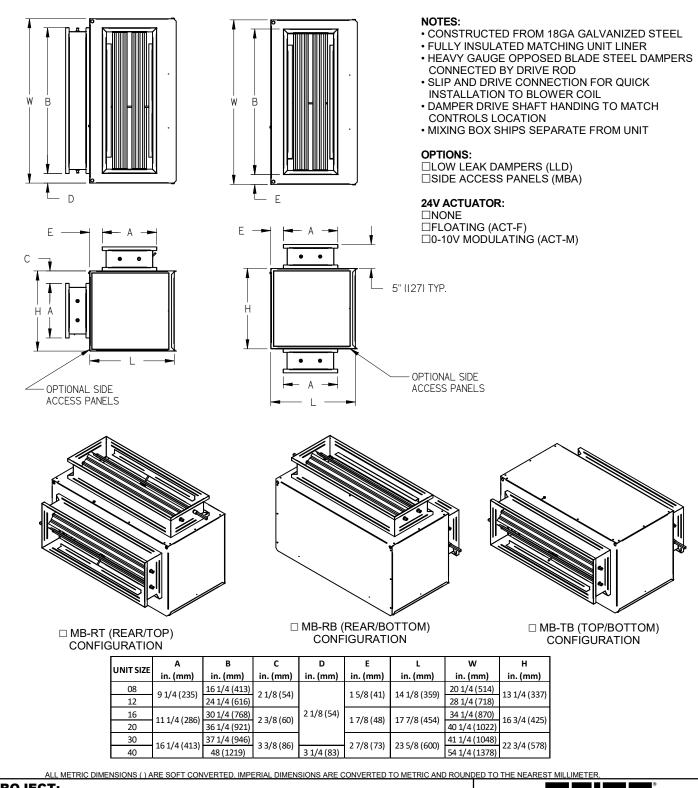
PLICE

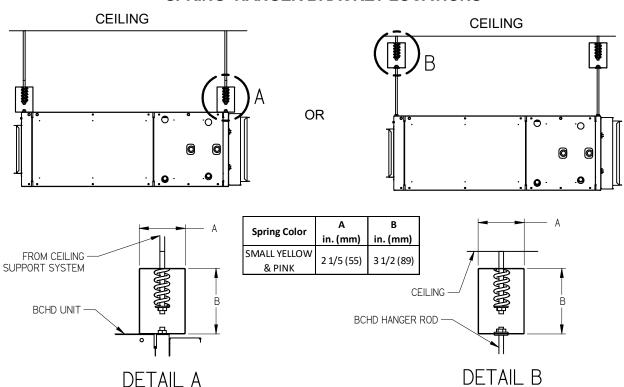
Submittal Sheet



PROJECT:			Price °
ENGINEER:		TW	BCHD BLOWER COIL HORIZONTAL
CUSTOMER:		254944	DIRECT DRIVE
SUBMITTAL DATE:	SPEC. SYMBOL:	04/01/2024	MIXING BOX



SPRING HANGER BRACKET LOCATIONS



			BCHD SP	RING BRAC	KET COLOI	RS - BASE U	INIT			
Size	1 Row	2 Row	3 Row	4 Row	5 Row	6 Row	7 Row	8 Row	9 Row	10 Row
08	SMALL	SMALL	SMALL	SMALL	SMALL	SMALL	SMALL	SMALL	SMALL	SMALL
08	YELLOW	YELLOW	YELLOW	YELLOW	YELLOW	YELLOW	YELLOW	YELLOW	YELLOW	YELLOW
12	SMALL	SMALL	SMALL	SMALL	SMALL	SMALL	SMALL	SMALL	SMALL	SMALL
12	YELLOW	YELLOW	YELLOW	YELLOW	YELLOW	YELLOW	YELLOW	YELLOW	YELLOW	YELLOW
16	SMALL	SMALL	SMALL	SMALL	SMALL	SMALL	PINK	PINK	PINK	PINK
10	YELLOW	YELLOW	YELLOW	YELLOW	YELLOW	YELLOW	PINK	PINK	PINK	PINK
20	SMALL	SMALL	PINK	PINK	PINK	PINK	PINK	PINK	PINK	PINK
20	YELLOW	YELLOW	PINK	PINK	PINK	PINK	PINK	PINK	PINK	PINK
30	PINK	PINK	PINK	PINK	PINK	PINK	PINK	PINK	PINK	PINK
40	PINK	PINK	PINK	PINK	PINK	PINK	PINK	PINK	PINK	PINK

NOTES:

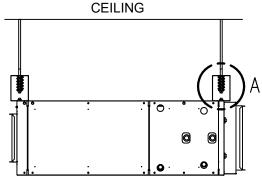
- RED SPRING HANGER BRACKETS REATED TO A MAXIMUM OF 39 LB
- SMALL YELLOW SPRING HANGER BRACKETS RATED TO A MAXIMUM OF 68 LB
 PINK SPRING HANGER BRACKETS RATED TO A MAXIMUM OF 177 LB
- LARGE YELLOW SPRING HANGER BRACKETS RATED TO A MAXIMUM OF 295 LB
- SPRING BRACKETS ARE SHIPPED LOOSE FOR FIELD INSTALLATION
- ORIENT THE ISOLATOR AS SHOWN TO PROPERLY DAMPEN BLOWER COIL

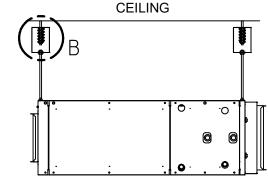
ALL METRIC DIMENSIONS () ARE SOFT CO	IVERTED. IMPERIAL DIMENSIONS ARE CONVERTED TO METRIC AND RO	JNDED TO THE NEARES	T MILLIMETER.
PROJECT:			JLICG.
ENGINEER:		TW	BCHD BLOWER COIL HORIZONTAL DIRECT DRIVE
CUSTOMER:		264588	SPRING HANGER BRACKET INSTALLATION
SUBMITTAL DATE:	SPEC. SYMBOL:	04/01/2024	BASE UNIT

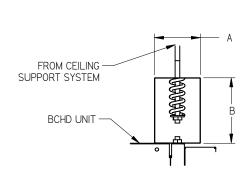


SPRING HANGER BRACKET LOCATIONS

OR







			_		
Spring Color	A in. (mm)	B in. (mm)			
SMALL YELLOW & PINK	2 1/5 (55)	3 1/2 (89)		→	A
LARGE YELLOW	3 (76)	4 (102)	<i>f</i> !		
	D/	C CHD HANGER	CEILING —	AGGGGGD	A B
	BC	JAD HANGER	(ROD		J 1

DETAIL A

DETAIL B

		BCI	HD SPRING	G BRACKE	T COLORS	S - WITH S	M LINER			
Size	1 Row	2 Row	3 Row	4 Row	5 Row	6 Row	7 Row	8 Row	9 Row	10 Row
00	SMALL	SMALL	SMALL	SMALL	SMALL	SMALL	SMALL	SMALL	SMALL	PINK
08	YELLOW	YELLOW	YELLOW	YELLOW	YELLOW	YELLOW	YELLOW	YELLOW	YELLOW	PINK
12	SMALL	SMALL	PINK	PINK	PINK	PINK	PINK	PINK	PINK	PINK
12	YELLOW	YELLOW	PINK	PINK	PINK	PINK	PINK	PINK	PINK	PINK
16	PINK	PINK	PINK	PINK	PINK	PINK	PINK	PINK	PINK	PINK
20	PINK	PINK	PINK	PINK	PINK	PINK	PINK	PINK	PINK	PINK
30	PINK	PINK	PINK	PINK	PINK	PINK	PINK	PINK	PINK	PINK
40	DINIZ	DINIK	DINIK	DINIZ	LARGE	LARGE	LARGE	LARGE	LARGE	LARGE
40	PINK	PINK	PINK	PINK	YELLOW	YELLOW	YELLOW	YELLOW	YELLOW	YELLOW

NOTES:

- RED SPRING HANGER BRACKETS REATED TO A MAXIMUM OF 39 LB
- SMALL YELLOW SPRING HANGER BRACKETS RATED TO A MAXIMUM OF 68LB
- PINK SPRING HANGER BRACKETS RATED TO A MAXIMUM OF 177 LB
- LARGE YELLOW SPRING HANGER BRACKETS RATED TO A MAXIMUM OF 295 LB
- SPRING BRACKETS ARE SHIPPED LOOSE FOR FIELD INSTALLATION
- ORIENT THE ISOLATOR AS SHOWN TO PROPERLY DAMPEN BLOWER COIL

PROJECT:

ENGINEER:

CUSTOMER:

SUBMITTAL DATE:

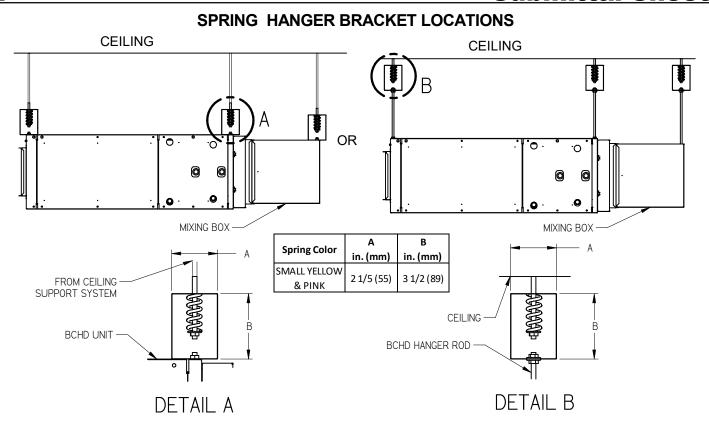
SPEC. SYMBOL:

ALL METRIC DIMENSIONS () ARE SOFT CONVERTED. IMPERIAL DIMENSIONS ARE CONVERTED TO METRIC AND ROUNDED TO THE NEAREST MILLIMETER.

BLOWER SOIL HORIZONTAL DIRECT DRIVE SPRING HANGER BRACKET INSTALLATION W/ SM LINER

W/ SM LINER



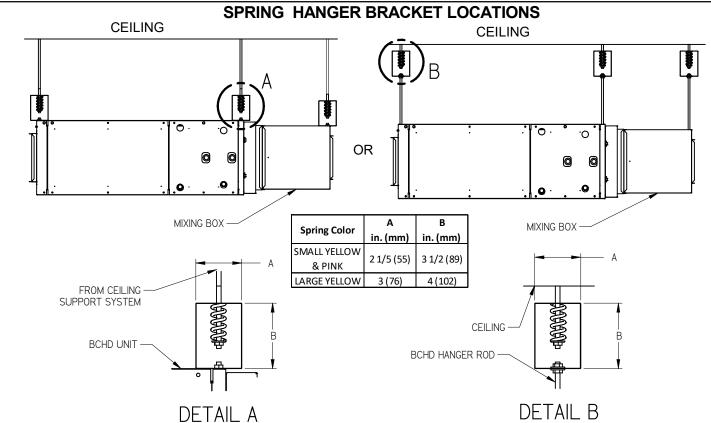


			BCHD	SPRING I	BRACKET	COLORS -	WITH MI	XING BO	x		
Size	1 Row	2 Row	3 Row	4 Row	5 Row	6 Row	7 Row	8 Row	9 Row	10 Row	Mixing Box Bracket
80	SMALL	SMALL	SMALL	SMALL	SMALL	SMALL	SMALL	SMALL	SMALL	SMALL	SMALL YELLOW
08	YELLOW	YELLOW	YELLOW	YELLOW	YELLOW	YELLOW	YELLOW	YELLOW	YELLOW	YELLOW	SIVIALL YELLOW
12	SMALL	SMALL	SMALL	SMALL	SMALL	SMALL	SMALL	SMALL	SMALL	SMALL	SMALL YELLOW
12	YELLOW	YELLOW	YELLOW	YELLOW	YELLOW	YELLOW	YELLOW	YELLOW	YELLOW	YELLOW	SIVIALL TELLOW
10	SMALL	SMALL	SMALL	SMALL	SMALL	SMALL	PINK	PINK	PINK	PINK	SMALL YELLOW
16	YELLOW	YELLOW	YELLOW	YELLOW	YELLOW	YELLOW	PINK	PINK	PINK	PINK	SIVIALL YELLOW
20	SMALL	SMALL	DINIZ	DINIK	DINIK	DINIK	DINIK	DINIK	DINIK	DINIK	CNANTI VELLOVA
20	YELLOW	YELLOW	PINK	PINK	PINK	PINK	PINK	PINK	PINK	PINK	SMALL YELLOW
30	PINK	PINK	PINK	PINK	PINK	PINK	PINK	PINK	PINK	PINK	SMALL YELLOW
40	PINK	PINK	PINK	PINK	PINK	PINK	PINK	PINK	PINK	PINK	SMALL YELLOW

- RED SPRING HANGER BRACKETS REATED TO A MAXIMUM OF 39 LB
- SMALL YELLOW SPRING HANGER BRACKETS RATED TO A MAXIMUM OF 68LB
- PINK SPRING HANGER BRACKETS RATED TO A MAXIMUM OF 177 LB
- LARGE YELLOW SPRING HANGER BRACKETS RATED TO A MAXIMUM OF 295 LB
- SPRING BRACKETS ARE SHIPPED LOOSE FOR FIELD INSTALLATION
 ORIENT THE ISOLATOR AS SHOWN TO PROPERLY DAMPEN BLOWER COIL

ALL METRIC DIMENSIONS () ARE SOF	T CONVERTED. IMPERIAL DIMENSIONS ARE CONVERTED TO METRIC	AND ROUNDED TO THE NEARES	T MILLIMETER.
PROJECT:			عداده
ENGINEER:		TW	BCHD BLOWER COIL HORIZONTAL DIRECT DRIVE
CUSTOMER:		264588	SPRING HANGER BRACKET INSTALLATION
SUBMITTAL DATE:	SPEC. SYMBOL:	04/01/2024	W/ MIXING BOX





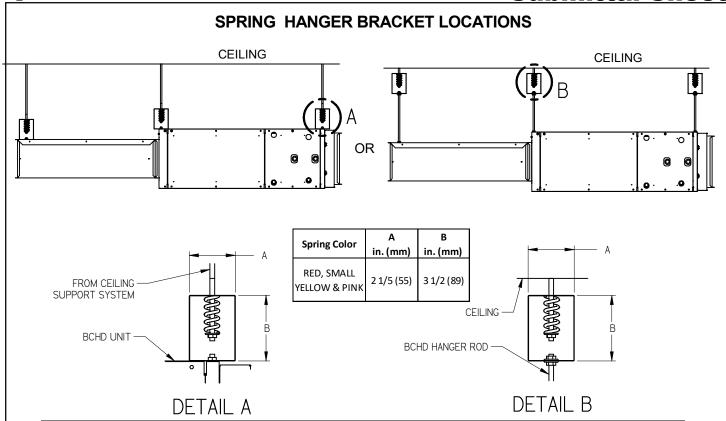
				BCHD SPRING	BRACKET CO	LORS - WITH	SM LINER & N	IIXING BOX			
Size	1 Row	2 Row	3 Row	4 Row	5 Row	6 Row	7 Row	8 Row	9 Row	10 Row	Mixing Box Bracket
08	SMALL	SMALL	SMALL	SMALL	SMALL	SMALL	SMALL	SMALL	SMALL	PINK	SMALL YELLOW
08	YELLOW	YELLOW	YELLOW	YELLOW	YELLOW	YELLOW	YELLOW	YELLOW	YELLOW	PINK	SIVIALL YELLOW
12	SMALL	SMALL	DINIK	DINIK	DINIK	DINIK	DINIK	DINIK	DINIK	DINIK	CNAALL VELLOVA
12	YELLOW	YELLOW	PINK	PINK	PINK	PINK	PINK	PINK	PINK	PINK	SMALL YELLOW
16	PINK	PINK	PINK	PINK	PINK	PINK	PINK	PINK	PINK	PINK	SMALL YELLOW
20	PINK	PINK	PINK	PINK	PINK	PINK	PINK	PINK	PINK	PINK	SMALL YELLOW
30	PINK	PINK	PINK	PINK	PINK	PINK	PINK	PINK	PINK	PINK	SMALL YELLOW
40	DINIK	DINIK	DINIK	DINIK	LARGE	LARGE	LARGE	LARGE	LARGE	LARGE	CMALL VELLOW
40	PINK	PINK	PINK	PINK	YELLOW	YELLOW	YELLOW	YELLOW	YELLOW	YELLOW	SMALL YELLOW

NOTES

- RED SPRING HANGER BRACKETS REATED TO A MAXIMUM OF 39 LB
- SMALL YELLOW SPRING HANGER BRACKETS RATED TO A MAXIMUM OF 68LB
- PINK SPRING HANGER BRACKETS RATED TO A MAXIMUM OF 177 LB
- LARGE YELLOW SPRING HANGER BRACKETS RATED TO A MAXIMUM OF 295 LB
- SPRING BRACKETS ARE SHIPPED LOOSE FOR FIELD INSTALLATION
- ORIENT THE ISOLATOR AS SHOWN TO PROPERLY DAMPEN BLOWER COIL

ALL METRIC DIMENSIONS () ARE	SOFT CONVERTED. IMPERIAL DIMENSIONS ARE CONVERTED TO	METRIC AND ROUNDED TO THE NEAR	EST MILLIMETER.
PROJECT:			buce,
ENGINEER:		TW	BCHD BLOWER COIL HORIZONTAL DIRECT DRIVE
CUSTOMER:		264588	SPRING HANGER BRACKET INSTALLATION
SUBMITTAL DATE:	SPEC. SYMBOL:	04/01/202	W/ SM LINER & MIXING BOX





			BCHD	SPRING BR	ACKET COI	ORS - DISC	HARGE SIL	.ENCER			
Size	1 Row	2 Row	3 Row	4 Row	5 Row	6 Row	7 Row	8 Row	9 Row	10 Row	Discharge Silencer Bracket
08	SMALL YELLOW	RED									
12	SMALL YELLOW	RED									
16	SMALL YELLOW	SMALL YELLOW	SMALL YELLOW	SMALL YELLOW	SMALL YELLOW	SMALL YELLOW	PINK	PINK	PINK	PINK	RED
20	SMALL YELLOW	SMALL YELLOW	PINK	RED							
30	PINK	SMALL YELLOW									
40	PINK	SMALL YELLOW									

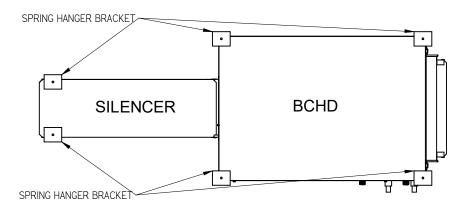
NOTES:

- RED SPRING HANGER BRACKETS REATED TO A MAXIMUM OF 39 LB
- SMALL YELLOW SPRING HANGER BRACKETS RATED TO A MAXIMUM OF 68LB
- PINK SPRING HANGER BRACKETS RATED TO A MAXIMUM OF 177 LB
- LARGE YELLOW SPRING HANGER BRACKETS RATED TO A MAXIMUM OF 295 LB
- SPRING BRACKETS ARE SHIPPED LOOSE FOR FIELD INSTALLATION
- ORIENT THE ISOLATOR AS SHOWN TO PROPERLY DAMPEN BLOWER COIL

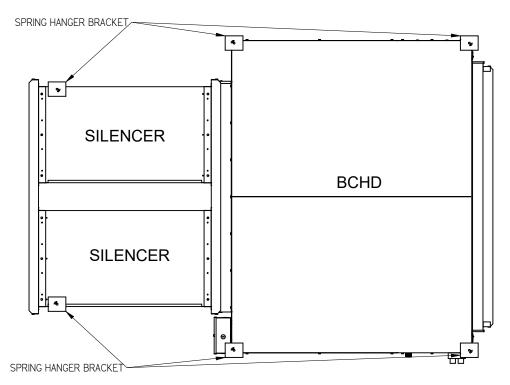
ALL METRIC DIMENSIONS () ARE SO	FT CONVERTED. IMPERIAL DIMENSIONS ARE CONVERTED TO I	METRIC AND ROUNDED TO TH	HE NEAREST	MILLIMETER.
PROJECT:				
ENGINEER:		70	W	BCHD BLOWER COIL HORIZONTAL DIRECT DRIVE
CUSTOMER:		26	4588	SPRING HANGER BRACKET INSTALLATION
SUBMITTAL DATE:	SPEC. SYMBOL:	04/0	1/2024	W/ DISCHARGE SIELNCER



SPRING HANGER BRACKET LOCATIONS



UNIT SIZE 08-20 W/ SILENCER



UNIT SIZE 30-40 W/ SILENCER

NOTES:

- RED SPRING HANGER BRACKETS REATED TO A MAXIMUM OF 39 LB
- SMALL YELLOW SPRING HANGER BRACKETS RATED TO A MAXIMUM OF 68LB
- PINK SPRING HANGER BRACKETS RATED TO A MAXIMUM OF 177 LB
 A RATED TO A MAXIMUM OF 177 LB
- LARGE YELLOW SPRING HANGER BRACKETS RATED TO A MAXIMUM OF 295 LB
- SPRING BRACKETS ARE SHIPPED LOOSE FOR FIELD INSTALLATION
- ORIENT THE ISOLATOR AS SHOWN TO PROPERLY DAMPEN BLOWER COIL

PROJECT:

ENGINEER:

CUSTOMER:

SUBMITTAL DATE:

BCHD

BCHD

BLOWER COIL HORIZONTAL

DIRECT DRIVE

SPEC. SYMBOL:

04/01/2024

BCHD

BLOWER COIL HORIZONTAL

DIRECT DRIVE

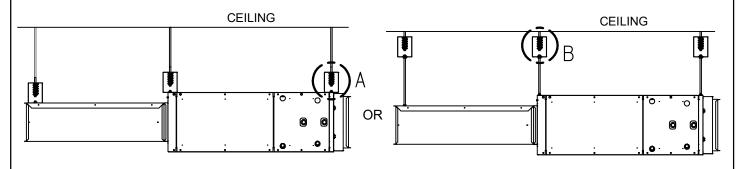
SPRING HANGER

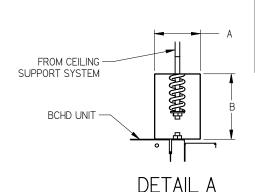
BRACKET INSTALLATION

W/ DISCHARGE SIELNCER



SPRING HANGER BRACKET LOCATIONS





	ı	1
Spring Color	Α	В
., 0	in. (mm)	in. (mm)
RED, SMALL	24/5/55	2.4 (2.400)
YELLOW & PINK	2 1/5 (55)	3 1/2 (89)
LARGE YELLOW	3 (76)	4 (102)
	RC	CHD HANGER
	БС	TID TIANGER

	BCHD SPRING BRACKET COLORS - WITH SM LINER & DISCHARGE SILENCER													
Size	1 Row	2 Row	3 Row	4 Row	5 Row	6 Row	7 Row	8 Row	9 Row	10 Row	Discharge Silencer Bracket			
08	SMALL	SMALL	SMALL	SMALL	SMALL	SMALL	SMALL	SMALL	SMALL	PINK	RED			
08	YELLOW	YELLOW	YELLOW	YELLOW	YELLOW	YELLOW	YELLOW	YELLOW	YELLOW	PINK	KLD			
12	SMALL	SMALL	PINK	PINK	PINK	PINK	PINK	PINK	PINK	PINK	RED			
12	YELLOW	YELLOW	FIINK FI	FIINK	1 11415	FINK	TINK	THVIX	TINK	FINK	KLD			
16	PINK	PINK	PINK	PINK	PINK	PINK	PINK	PINK	PINK	PINK	RED			
20	PINK	PINK	PINK	PINK	PINK	PINK	PINK	PINK	PINK	PINK	RED			
20	DINIK	DIAIK DIAIK	DINIK	51111	DINIK	NIK BINIK	DINIK	DINIK	DINIK	DINIK	DINIK	DINIK	DINIK	SMALL
30	30 PINK PI	PINK	PINK PINK	C PINK	PINK PINK	PINK	PINK	PINK	PINK	PINK	PINK	YELLOW		
40	PINK	PINK	PINK	PINK	LARGE	LARGE	LARGE	LARGE	LARGE	LARGE	SMALL			
40	PINK	PINK	PINK	PINK	YELLOW	YELLOW	YELLOW	YELLOW	YELLOW	YELLOW	YELLOW			

NOTES:

- RED SPRING HANGER BRACKETS REATED TO A MAXIMUM OF 39 LB
- SMALL YELLOW SPRING HANGER BRACKETS RATED TO A MAXIMUM OF 68LB
- PINK SPRING HANGER BRACKETS RATED TO A MAXIMUM OF 177 LB
- LARGE YELLOW SPRING HANGER BRACKETS RATED TO A MAXIMUM OF 295 LB
- SPRING BRACKETS ARE SHIPPED LOOSE FOR FIELD INSTALLATION
- ORIENT THE ISOLATOR AS SHOWN TO PROPERLY DAMPEN BLOWER COIL

PROJECT:

ENGINEER:

CUSTOMER:

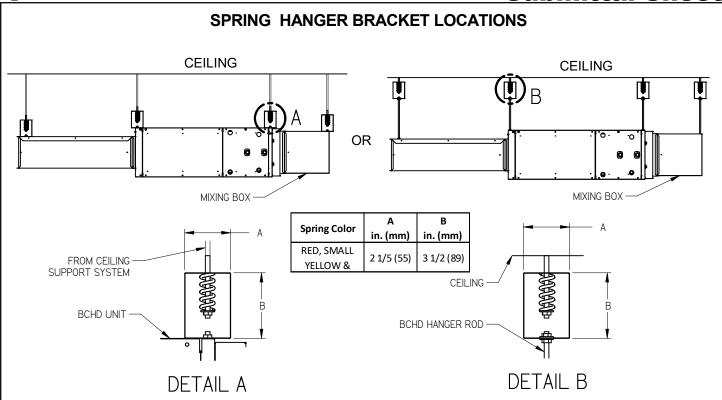
SPEC. SYMBOL:

ALL METRIC DIMENSIONS () ARE SOFT CONVERTED. IMPERIAL DIMENSIONS ARE CONVERTED TO METRIC AND ROUNDED TO THE NEAREST MILLIMETER.

BLOWER COIL HORIZONTAL DIRECT DRIVE SPRING HANGER BRACKET INSTALLATION W/ SM LINER & DISCHARGE SILENCER

DETAIL B





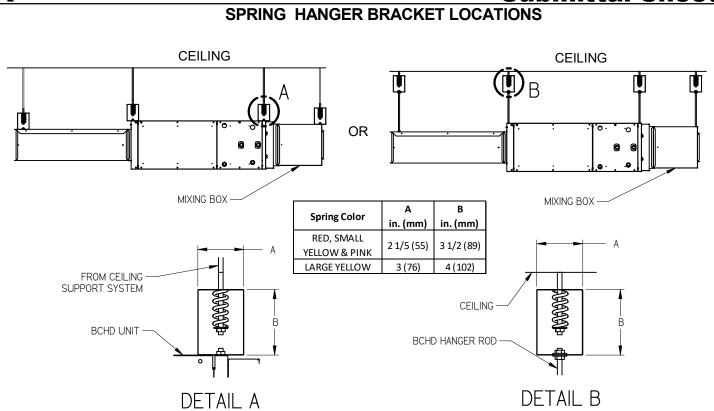
	BCHD SPRING BRACKET COLORS - WITH MIXING BOX & DISCHARGE SILENCER															
											Mixing	Discharge				
Size	1 Row	2 Row	3 Row	4 Row	5 Row	6 Row	7 Row	8 Row	9 Row	10 Row	Box	Silencer				
											Bracket	Bracket				
08	SMALL	SMALL	SMALL	SMALL	SMALL	SMALL	SMALL	SMALL	SMALL	SMALL	SMALL	RED				
08	YELLOW	YELLOW	YELLOW	YELLOW	YELLOW	YELLOW	YELLOW	YELLOW	YELLOW	YELLOW	YELLOW	KED				
12	SMALL	SMALL	SMALL	SMALL	SMALL	SMALL	SMALL	SMALL	SMALL	SMALL	SMALL	RED				
12	YELLOW	YELLOW	YELLOW	YELLOW	YELLOW	YELLOW	YELLOW	YELLOW	YELLOW	YELLOW	YELLOW	KED				
16	SMALL	SMALL	SMALL	SMALL	SMALL	SMALL	PINK	PINK	IK PINK	INIK DINIK	NK PINK	SMALL	RED			
10	YELLOW	YELLOW	YELLOW	YELLOW	YELLOW	YELLOW	PIINK	PIINK		PINK	YELLOW	KED				
20	SMALL	SMALL	PINK	PINK	PINK	PINK	PINK	PINK	שואוע	PINK	SMALL	RED				
20	YELLOW	YELLOW	PIINK	PIINK	PIINK	PIINK	PIINK	PIINK	PINK	PINK	YELLOW	KED				
30	PINK	PINK	PINK	PINK	PINK	PINK	PINK	DINIK	DINIK	PINK	SMALL	SMALL				
30	PINK	PINK	PINK	PINK	PINK	PINK	PINK	PINK PII	PINK PINK	PINK PINK	INK PINK	PINK PINK	YELLOW	YELLOW		
40	PINK	PINK	PINK	PINK	PINK	PINK	PINK	IK DINIK	DINIK	DINIK	PINK PINK	DINIK DINIK	PINK	PINK	SMALL	SMALL
40	PINK	PINK	PINK	PINK	PINK	PINK	PINK	PINK	PINK	PINK	YELLOW	YELLOW				

NOTES:

- RED SPRING HANGER BRACKETS REATED TO A MAXIMUM OF 39 LB
- SMALL YELLOW SPRING HANGER BRACKETS RATED TO A MAXIMUM OF 68LB
- \bullet PINK SPRING HANGER BRACKETS RATED TO A MAXIMUM OF 177 LB
- LARGE YELLOW SPRING HANGER BRACKETS RATED TO A MAXIMUM OF 295 LB
- SPRING BRACKETS ARE SHIPPED LOOSE FOR FIELD INSTALLATION
- ORIENT THE ISOLATOR AS SHOWN TO PROPERLY DAMPEN BLOWER COIL

ALL METRIC DIMENSIONS () ARE S	SOFT CONVERTED. IMPERIAL DIMENSIONS ARE CONVERTED TO M	METRIC AND ROUNDED TO THE NEARES	ST MILLIMETER.
PROJECT:			buce,
ENGINEER:		TW	BCHD BLOWER COIL HORIZONTAL DIRECT DRIVE
CUSTOMER:		264588	SPRING HANGER BRACKET INSTALLATION
SUBMITTAL DATE:	SPEC. SYMBOL:	04/01/2024	W/ MIXING BOX & DISCHARGE SILENCER





	BCHD SPRING BRACKET COLORS - WITH SM LINER, MIXING BOX & DISCHARGE SILENCER											
Size	1 Row	2 Row	3 Row	4 Row	5 Row	6 Row	7 Row	8 Row	9 Row	10 Row	Mixing Box Bracket	Discharge Silencer Bracket
08	SMALL	SMALL	SMALL	SMALL	SMALL	SMALL	SMALL	SMALL	SMALL	PINK	SMALL	RED
08	YELLOW	YELLOW	YELLOW	YELLOW	YELLOW	YELLOW	YELLOW	YELLOW	YELLOW		YELLOW	KED
12	SMALL	SMALL	PINK	PINK	PINK	PINK	PINK PINK	PINK PINK	DINIK	PINK	SMALL	RED
12	YELLOW	YELLOW	PINK	PINK	PINK	PINK	PINK	PINK	PINK		YELLOW	KED
16	PINK	PINK	PINK	PINK	PINK	PINK	PINK	PINK	PINK	PINK	SMALL	RED
20	PINK	PINK	PINK	PINK	PINK	PINK	PINK	PINK	PINK	PINK	SMALL	RED
20	DINIK	DINIK	DINIK	DINIK	DINIK	DINIK	DINIK	DINIK	DINIK	DINII	SMALL	SMALL
30 PINK PIN	PINK	PINK PINK F	PINK PINK	PINK PINK	PINK	PINK	PINK	PINK	YELLOW	YELLOW		
40	DINIK	DINIK	DINIK	DINIK	LARGE	LARGE	LARGE	LARGE	LARGE	LARGE	SMALL	SMALL
40	PINK	PINK	PINK	PINK	YELLOW	YELLOW	YELLOW	YELLOW	YELLOW	YELLOW	YELLOW	YELLOW

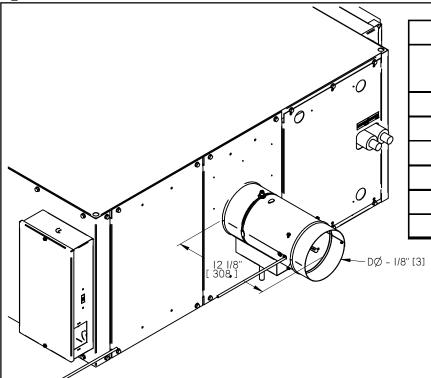
NOTES

- RED SPRING HANGER BRACKETS REATED TO A MAXIMUM OF 39 LB
- SMALL YELLOW SPRING HANGER BRACKETS RATED TO A MAXIMUM OF 68LB
- PINK SPRING HANGER BRACKETS RATED TO A MAXIMUM OF 177 LB
- LARGE YELLOW SPRING HANGER BRACKETS RATED TO A MAXIMUM OF 295 LB
- SPRING BRACKETS ARE SHIPPED LOOSE FOR FIELD INSTALLATION
- ORIENT THE ISOLATOR AS SHOWN TO PROPERLY DAMPEN BLOWER COIL

ALL METRIC DIMENSIONS () ARE S	SOFT CONVERTED. IMPERIAL DIMENSIONS ARE CONVERTED TO M	ETRIC AND ROUNDED TO THE NEARES	T MILLIMETER.
PROJECT:			buice,
ENGINEER:		TW	BCHD BLOWER COIL HORIZONTAL DIRECT DRIVE
CUSTOMER:		264588	SPRING HANGER BRACKET INSTALLATION
SUBMITTAL DATE:	SPEC. SYMBOL:	04/01/2024	W/ SM LINER, MIXING BOX & DISCHARGE SILENCER

DCICE[®]

Submittal Sheet



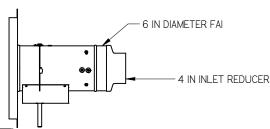
Available Fresh Air Inlet Sizes						
UNIT SIZE	D in. (mm)					
08	4, 6, OR 8					
12	(102, 152, OR 203)					
16	4, 6, 8, OR 10					
20	(102, 152, 203, OR 254)					
30	6, 8, OR 10					
40	(152, 203, OR 254)					

FRESH AIR INLET OPTIONS:

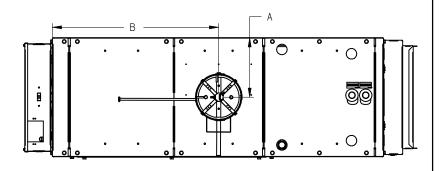
- ☐FRESH AIR INLET SIZING
 - **□4**"
 - □6"
 - □8" □10"
- ☐FRESH AIR INLET HANDING
 - □LEFT HAND
 - □RIGHT HAND

FRESH AIR INLET NOTES:

- 1. DUCT IS FABRICATED WITH 22 G.A. GALVANIZED STEEL.
- 2. OPTIONAL FRESH AIR INLET IS SHOWN ON LEFT HAND SIDE ABOVE.
- 3. FRESH AIR INLET IS AVAILABLE ON LEFT OR RIGHT HAND OF UNIT.
- 4. SIDE ACCESS STILL AVAILABLE FOR MAINTENANCE.
- 5. SIZE 4 HAS 6" DIAMETER DUCT WITH INLET REDUCER SHOWN BELOW.



LINUT CIZE	Α	В		
UNIT SIZE	in. (mm)	in. (mm)		
08	7 7/8 (200)	21 3/4 (553)		
12	7 7/8 (200)			
16	9 1/2 (241)			
20	9 1/2 (241)			
30	12 1/2 /210\	27.1/9/690\		
40	12 1/2 (318)	27 1/8 (689)		



PROJECT:

ENGINEER:

CUSTOMER:

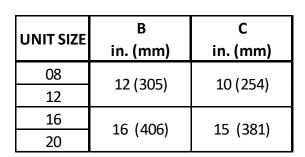
SPEC. SYMBOL:

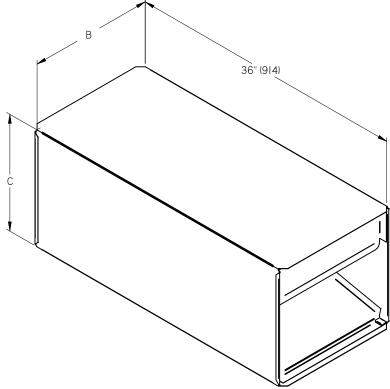
ALL METRIC DIMENSIONS () ARE SOFT CONVERTED. IMPERIAL DIMENSIONS ARE CONVERTED TO METRIC AND ROUNDED TO THE NEAREST MILLIMETER.

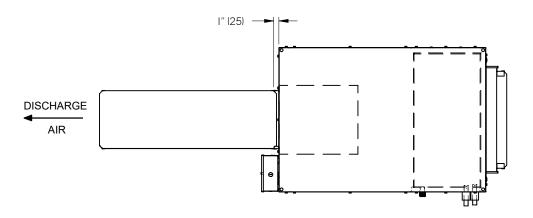
BCHD
BLOWER COIL HORIZONTAL
W DIRECT DRIVE
FRESH AIR INLET

O4/01/2024









NOTES:

- 1. 20 G.A. GALVANIZED STEEL HOUSING, MECHANICALLY SEALED LEAK RESISTANCE CONSTRUCTION.
- 2. DISCHARGE SILENCER SHIPPED LOOSE WITH SLIP AND DRIVE CLEATS WHERE REQUIRED.
- 3. SLIP AND DRIVE CONNECTIONS (DISCHARGE COLLAR IS PROVIDED).

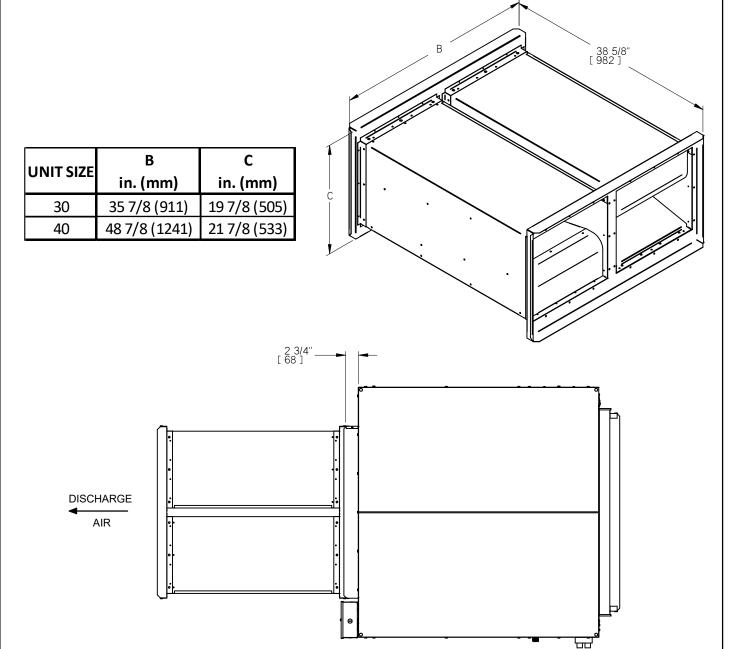
OPTIONAL LINERS:

- ☐FG FIBERGLASS
- \Box FC FIBERGLASS CLOTH
- □PL POLYMER LINER

ALL METRIC DIMENSIONS () ARE SOFT CONVERTED. IMPERIAL DIMENSIONS ARE CONVERTED TO METRIC AND ROUNDED TO THE NEAREST MILLIMETER.

PROJECT:		price [*]	
ENGINEER:		TW	BCHD BLOWER COIL HORIZONTAL
CUSTOMER:		276261	DIRECT DRIVE SILENCER
SUBMITTAL DATE:	SPEC. SYMBOL:	04/01/2024]





NOTES:

- 1. 20 G.A. GALVANIZED STEEL HOUSING, MECHANICALLY SEALED LEAK RESISTANCE CONSTRUCTION.
- 2. DISCHARGE SILENCER SHIPPED LOOSE WITH SLIP AND DRIVE CLEATS WHERE REQUIRED.
- 3. SLIP AND DRIVE CONNECTIONS (DISCHARGE COLLAR IS PROVIDED).

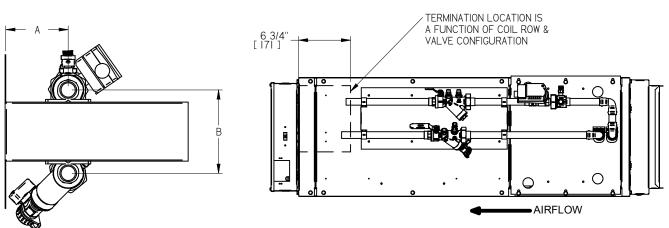
OPTIONAL LINERS:

☐FG - FIBERGLASS

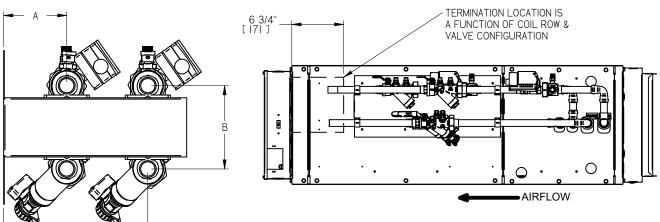
 \Box FC - FIBERGLASS CLOTH

□PL - POLYMER LINER

ALL METRIC DIMENSIONS () ARE	SOFT CONVERTED. IMPERIAL DIMENSIONS ARE CONVERTED TO	METRIC AND ROUNDED TO THE NEARES	ST MILLIMETER.
PROJECT:			buce,
ENGINEER:		TW	BCHD BLOWER COIL HORIZONTAL
CUSTOMER:		276261	DIRECT DRIVE SILENCER
SUBMITTAL DATE:	SPEC. SYMBOL:	04/01/2024	



BCH 2 PIPE CONFIGURATION 2 WAY VALVE PACKAGE



BCH 4 PIPE CONFIGURATION 2 WAY VALVE PACKAGE

UNIT SIZE	A in. (mm)	B in. (mm)	C in. (mm)	
08				
12	3 1/4 (83)	4 3/8 (111)	7 1/2 (191)	
16				
20				
30	2 1 /4 /92\	E E /0 /1/2\	0 (220)	
40	3 1/4 (83)	5 5/8 (143)	9 (229)	

NOTES

•VALVES TO BE ASSEMBLED, TESTED AND SHIPPED AS DEPICTED

PROJECT:

ENGINEER:

CUSTOMER:

SPEC. SYMBOL:

ALL METRIC DIMENSIONS () ARE SOFT CONVERTED. IMPERIAL DIMENSIONS ARE CONVERTED TO METRIC AND ROUNDED TO THE NEAREST MILLIMETER.

DIFFICUSION SPECIAL DIMENSIONS () ARE SOFT CONVERTED. IMPERIAL DIMENSIONS ARE CONVERTED TO METRIC AND ROUNDED TO THE NEAREST MILLIMETER.

BCHD

BCHD

BLOWER COIL HORIZONTAL DIRECT DRIVE
2 WAY PIPING PACKAGE
2 PIPE & 4 PIPE CONFIG